Series JG Gear Drive Mixer, Clamp or Cup Plate Mount Heavy Helical Gear, 350 rpm, Grease Lube

Neptune's most powerful mixers for the most difficult mixing applications. Grease filled gearbox eliminates oil seal and the possibility of oil contamination of process.

Features

- No clutches to slip, wear or replace.
- 316SS propellers and shafts are standard. Optional coatings such as rubber, PVC or Teflon[®] also available.
- Square pitch 1.0 ratio marine propellers are used exclusively. Flow coefficients and power consumption characteristics equal those of the best hydrofoil impeller designs.
- Vibration-absorbing pad standard.
- Motors are available in TEFC or explosion-proof enclosures (1750 rpm, 56C frame). Air motors also available.
- Gears run in grease lubrication. Cannot leak oil.
- All JG mixer shaft bearings are permanently lubricated.
- Cast aluminum housing.
- Mounting clamp has adjustable angle of entry by indexed ball-and-socket design to achieve various process results.
- Fixed cup plate mount optional on 1/3 HP through 1½ HP. Standard on 2 HP and larger models.

Model Number	Standard Motor Description	A Shaft Length	В	C		D Shaft
				Single	Dual	Diameter
otally-encl	osed fan-cooled (TEFC)					
JG-2.0	1/3 HP-1-115/230	48"	17%"	10"	8"	3⁄4"
JG-2.1	1/3 HP-3-230/460	48"	17 % "	10"	8"	3⁄4"
JG-3.0	1/2 HP-1-115/230	48"	18½"	12"	10"	3∕4 [∎]
JG-3.1	1/2 HP-3-230/460	48"	17%"	12"	10"	3∕ [™]
JG-4.0	3/4 HP-1-115/230	60"	18¾"	13"	11"	3⁄4"
JG-4.1	3/4 HP-3-230/460	60"	181⁄8"	13"	11"	3∕4 [∎]
JG-5.1	1 HP-3-230/460	60"	18¾"	14"	12"	1"
JG-6.1	1½ HP-3-230/460	60"	18¾"	15"	13"	1"
JG-7.1	2 HP-3-230/460	60"	20%"	16"	14"	1¼"
JG-8.1	3 HP-3-230/460	72"	21%"	16"	15"	1¼"
xplosion-p	roof class 1 group D (EP)					
JG-2.2	1/3 HP-1-115/230	48"	20½"	10"	8"	3∕4 [∎]
JG-2.3	1/3 HP-3-230/460	48"	17 % "	10"	8"	3/4"
JG-3.2	1/2 HP-1-115/230	48"	21"	12"	10"	3⁄4"
JG-3.3	1/2 HP-3-230/460	48"	19%"	12"	10"	3∕4 [∎]
JG-4.2	3/4 HP-1-115/230	60"	21½"	13"	11"	3∕ [™]
JG-4.3	3/4 HP-3-230/460	60"	19%"	13"	11"	3⁄4"
JG-5.3	1 HP-3-230/460	60"	20½"	14"	12"	1"
JG-6.3	1½ HP-3-230/460	60"	20½"	15"	13"	1"
JG-7.3	2 HP-3-230/460	60"	22½"	16"	14"	1¼"
ir motor						
JG-3.4	1/3-1/2 HP AIR 12-20CFM at 40-80PSI	48"	17%"	12"	10"	3/11
JG-4.4	3/4 HP AIR 30CFM at 60PSI	60"	18"	13"	11"	3/11
JG-5.4	1 HP AIR 40CFM at 40PSI	60"	191⁄/"	14"	12"	1"
JG-6.4	1½ HP AIR 55CFM at 60PSI	60"	191⁄/"	15"	13"	1"
JG-7.4	2 HP AIR 65CFM at 70PSI	60"	15%"	16"	14"	1¼ ^u
JG-8.4	4 HP AIR 125CFM at 90PSI	72"	16¾"	16"	15"	1¼"
ariable sp	eed 35 to 350 RPM totally-enclosed	fan-coole	d (TEFC)*			
JG-2.7	1/3 HP Variable Speed, 1/115 V	48"	17%"	10"	8"	3/411
JG-3.7	1/2 HP Variable Speed, 1/115 V	48"	18½"	12"	10"	3/4"




3/4 HP Variable Speed, 1/230 V

1 HP Variable Speed, 1/230 V

JG-4.7

JG-5.7





60"

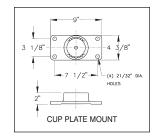
60"

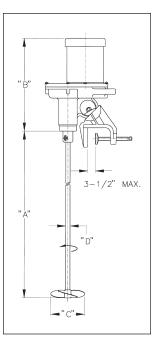
18¾"

18%"

13"

14"





11"

12"

¾" 1"